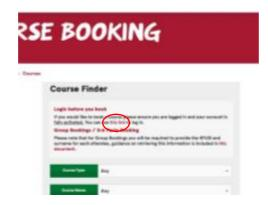
HOW TO BOOK ONTO AN RFU COURSE

1. Click on this link: http://www.englandrugby.com/my-rugby/courses/search/#/results

This brings up the following screen



2. Log in to the RFU by click on "this link" (see highlight below)



3. This brings up the screen below:

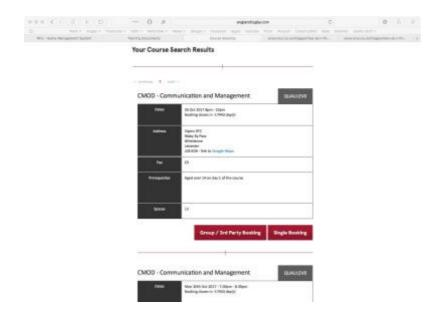


4. Enter your username and password. And click "LOGIN" to bring up the screen below: If you have an RFU ID but cannot remember it or the password then follow these instructions

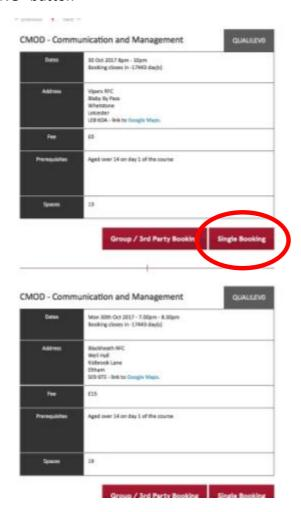
If you have never registered with the RFU before, then you need to set up a user ID and password. You can do this by following <u>these other instructions</u>



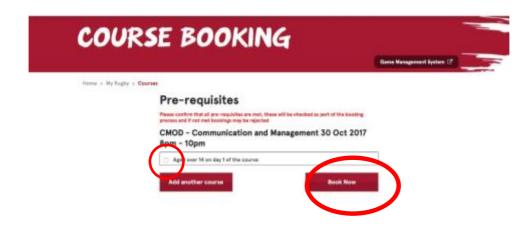
5. Select the Course type. (Usually "REFEREE" for LSRUR training), the Course Name. Put in a local postcode to get courses near to you and choose the appropriate date range Click "SEARCH" to bring up a list of matching courses as shown on the following screen:



6. Scroll down the list until you find the right course. (If it is not listed, then you have most likely put the wrong details in at step 5. Click back on your browser and try again). Click on the "SINGLE BOOKING" button



7. On the following screen confirm your age and click "BOOK NOW"



8. Enter the additional information on the next screen (see below) and click on the "PAYMENT" button. If the course is listed as free then the screen will change to the RFU My Rugby Homepage. If the course is chargeable, then you will be taken through the payment screens.



9. Once you have completed the process, you will receive an email to the email address associated with your RFU ID confirming the booking

END